1

Evolution of Cool-Roof Standards in the US

Hashem Akbari and Ronnen Levinson

Abstract

Roofs that have high solar reflectance and high thermal emittance stay cool in the sun. A roof with lower thermal emittance but exceptionally high solar reflectance can also stay cool in the sun. Substituting a cool roof for a non-cool roof decreases cooling electricity use, cooling power demand and cooling equipment capacity requirements, while slightly increasing heating energy consumption. Cool roofs can also lower the citywide ambient air temperature in summer, slowing ozone formation and increasing human comfort.

Provisions for cool roofs in energy-efficiency standards can promote the buildingand climate-appropriate use of cool roofing technologies. Cool-roof requirements are designed to reduce building energy use, while energy-neutral cool-roof credits permit the use of less energy-efficient components (e.g. larger windows) in a building that has energy-saving cool roofs. Both types of measures can reduce the life-cycle cost of a building (initial cost plus lifetime energy cost).

Since 1999, several widely used building energy-efficiency standards, including ASHRAE 90.1, ASHRAE 90.2, the International Energy Conservation Code and California's Title 24 have adopted cool-roof credits or requirements. This chapter reviews the technical development of cool-roof provisions in the ASHRAE 90.1, ASHRAE 90.2 and California Title 24 Standards, and discusses the treatment of cool roofs in other standards and energy-efficiency programmes. The techniques used to develop the ASHRAE and Title 24 cool-roof provisions can be used as models to address cool roofs in building energy-efficiency standards worldwide.

■ Keywords — cool roofs; solar reflectance; thermal emittance; solar reflectance index; building energy-efficiency standards; ASHRAE 90.1; ASHRAE 90.2; California Title 24; International Energy Conservation Code (IECC); Leadership in Energy and Environmental Design (LEED); Energy Star; Florida Building Code (FBC); Revised Ordinances of Honololu (ROH); City of Chicago Energy Conservation Code

INTRODUCTION

Roofs that have high solar reflectance (high ability to reflect sunlight: spectrum 0.3–2.5 μ m) and high thermal emittance (high ability to emit thermal radiation: spectrum 4–80 μ m) stay

cool in the sun. The same is true of roofs with lower thermal emittance but exceptionally high solar reflectance. Roofs that stay cool in the sun by minimizing solar absorption and maximizing thermal emission are hereafter denoted 'cool roofs'.

BENEFITS OF COOL ROOFS

Low roof temperatures lessen the flow of heat from the roof into the building, reducing the need for space cooling electricity in conditioned buildings. Since building heat gain through the roof peaks in mid to late afternoon, when summer electricity use is highest, cool roofs can also reduce peak electricity demand. Prior research has indicated that savings are greatest for buildings located in climates with long cooling seasons and short heating seasons, particularly those buildings that have distribution ducts in the plenum (Akbari, 1998; Konopacki and Akbari, 1998; Akbari et al, 1999).

Cool roofs transfer less heat to the outdoor environment than do warm roofs (Taha, 2001). The resulting decrease in outside air temperature can slow urban smog formation and improve human health and outdoor comfort. Reduced thermal stress may also increase the lifetime of cool roofs, lessening maintenance and waste (Akbari et al, 2001).

Earlier studies have measured daily air-conditioning energy savings and peak-power demand reduction from the use of cool roofs on buildings in several warm weather climates, including California, Florida and Texas. Cool roofs on non-residential buildings typically yielded measured summertime daily cooling energy savings and peak-power demand reductions of 10 to 30 per cent, though values have been as low as 2 per cent and as high as 40 per cent (see Table 1.1) (Konopacki et al, 1998). For example:

- Konopacki et al (1998) measured summer daily cooling energy savings per unit roof area of 67, 39 and 4Wh/m² (18, 13 and 2 per cent, respectively) for three California non-residential buildings two medical offices in Davis and Gilroy and a retail store in San Jose. Assuming an aged solar reflectance of 0.55, estimated annualized cooling energy savings (daily savings × number of cooling days per year) were 6.4, 3.7 and 0.6kWh/m² (16, 11 and 2 per cent, respectively), while peak-power demand reductions per unit roof area were 3.3, 2.4 and 1.6W/m² (12, 8 and 9 per cent, respectively).
- Hildebrandt et al (1998) measured summer daily cooling energy savings per unit roof area of 23, 44 and 25Wh/m² (17, 26 and 39 per cent, respectively) in an office, a museum and a hospice in Sacramento, California. Estimated annualized cooling energy savings were 1.3, 2.6 and 2.2kWh/m², assuming an aged solar reflectance of 0.55.
- Konopacki and Akbari (2001) estimated summer daily cooling energy savings of 39Wh/m² (11 per cent) and a peak-power demand reduction of 3.8W/m² (14 per cent) in a large retail store in Austin, Texas. Estimated annualized cooling energy savings were 6.8kWh/m², assuming an aged solar reflectance of 0.55.
- Parker et al (1998a) measured summer daily cooling energy savings of 44Wh/m² (25 per cent) and a peak-power demand reduction of 6W/m² (30 per cent) for a school building in Florida. Estimated annualized cooling energy savings were 4.7kWh/m², assuming an aged solar reflectance of 0.55.

TABLE 1.1 Cool-roo	TABLE 1.1 Cool-roof energy savings measured in six California non-residential buildings	ed in six California non-r	esidential buildings			
	(A) DAVIS	(B) GILROY	(C) SAN JOSE	(D) SACRAMENTO	(E) SACRAMENTO	(F) SACRAMENTO
	MEDICAL OFFICE	MEDICAL OFFICE	RETAIL STORE	OFFICE	MUSEUM	HOSPICE
Roof						
Area (m²)	2950	2210	3060	2290	455	557
Type	Built-up	Built-up	Built-up	Four-ply with	Built-up gravel	Composite
				capsheet		shingle/
						flat built up
Material	Asphalt capsheet	Asphalt capsheet	Asphalt capsheet	Asphalt capsheet	Asphalt capsheet	Asphalt capsheet
	with light grey	with light grey	with tan granules	with light grey	with light grey	with tan granules
	granules	granules		granules	granules	
Insulation thermal	1.4 (R-8 rigid)	3.4 (R-19	Radiant barrier	3.4 (R-19)	None	1.9 (R-11)
resistance (m² K/W)		fibreglass)				
Structure	Metal deck	Wood deck	Wood deck	Metal deck	Wood deck	Wood deck
Plenum type	Return plenum	Ventilated plenum	Ventilated plenum	Return plenum	Ventilated plenum	Ventilated plenum
Ceiling type	Tiles	Tiles	Tiles	Tiles	Tiles	Tiles
Pre-coating	25% granule loss	25% granule loss	25% granule loss	25% granule loss	25% granule loss	25% granule loss
condition	and bubbling	and cracking	and cracking	and bubbling	and cracking	and cracking
Pre-coating	0.24	0.25	0.16	0.24	0.25	0.16
solar reflectance						
Post-coating	0.60	09:0	0.60	0.60	09.0	09.0
solar reflectance						
after one year						
Degraded	0.55	0.55	0.55	0.55	0.55	0.55
(weathered) solar						
reflectance						

TABLE 1.1 Cool-roof energy savings measured in six California non-residential buildings (Cont'd)

יייייייייייייייייייייייייייייייייייייי	circigy savings incasure	PERE 1:1 cool-100 eller gy savings illeasured ill six campilla lion-residential bullanings (com a)	delicial ballanings (cont	10		
	(A) DAVIS	(B) GILROY	(C) SAN JOSE	(D) SACRAMENTO	(E) SACRAMENTO	(F) SACRAMENTO
	MEDICAL OFFICE	MEDICAL OFFICE	RETAIL STORE	OFFICE	MUSEUM	HOSPICE
Supply duct						
Insulation thermal	Uninsulated	0.81 (R-4.6)	0.35 (R-2)	Uninsulated	0.81 (R-4.6)	0.35 (R-2)
resistance (m² K/W)						
Location	Conditioned space	Plenum	Plenum	Conditioned space	Plenum	Plenum
Savings						
Measured daily	67 (18%)	39 (13%)	4 (2%)	23 (17%)	44 (26%)	25 (39%)
cooling energy						
savings (Wh/m²)						
Cooling days/year	110	110	165	165	165	165
Degraded annual	6.4	3.7	9.0	1.3	2.6	2.2
cooling energy						
savings (kWh/m²)						
Degraded peak-	3.3	2.4	1.6	n/a	n/a	n/a
power demand						
reduction (W/m²)						

Note: n/a=not available Source: (a)–(c) Konopacki et al (1998); (d)–(f) Hildebrandt et al (1998)

Cool roofs on residential buildings yielded measured summertime cooling energy savings and peak-power demand reductions that ranged from negligible to 80 per cent. For example:

- In a study of 11 Florida homes, Parker et al (1998b) measured average summer daily cooling energy savings of 7.7kWh (19 per cent) per house and an average peakpower demand reduction of 0.55kW (22 per cent) per house. The daily electricity savings in individual houses ranged from 0.9kWh (0.2 per cent) to 15.4kWh (45 per cent) and the peak-power reduction ranged from 0.2kW (12 per cent) to 0.99kW (23 per cent). These initial savings resulted from increasing the solar reflectance of the shingle roofs to 0.70 from 0.08.
- Akbari et al (1997) measured summer daily cooling energy savings of 14Wh/m² (80 per cent) and peak-power demand savings of 3.8W/m² (30 per cent) in a singlestory, flat-roofed house in Sacramento. The savings resulted from increasing the solar reflectance of the roof to 0.70 from 0.18.

NEED FOR COOL-ROOF STANDARDS

It is difficult for a building owner to assess the influence of roof properties on the lifetime cost of heating and cooling energy, which depends upon:

- climate- and building-specific hourly uses of heating and cooling energy;
- hourly valuations of energy:
- the time value (discounting) of money; and
- the service life of the roof

Building owners may also be unaware of the societal benefits of cool roofs, such as lower peak-power demand (reducing the likelihood of power failures on hot days) and lower outdoor air temperatures (improving comfort and slowing the formation of smog). Hence, without cool-roof standards, owners will tend to choose roofs that minimize initial construction cost, rather than the aggregate cost of construction and lifetime energy consumption.

Provisions for cool roofs in energy-efficiency standards promote their building- and climate-appropriate use, and also stimulate the development of energy-saving cool-roof technologies. For example, several manufacturers have introduced novel cool non-white roofing materials, including fibreglass asphalt shingles, clay and concrete tiles, and metal products (Akbari and Desiarlais, 2005). The development and long-term performance of cool-roof technologies are described by Akbari et al (2005a, 2005b), Levinson et al (2005b, 2005c, 2005d, 2007) and Berdahl et al (2008).

TYPES OF REQUIREMENTS IN STANDARDS

Building energy-efficiency standards typically specify both mandatory and prescriptive requirements. Mandatory requirements, such as practices for the proper installation of insulation, must be implemented in all buildings subject to the standard. A prescriptive requirement typically specifies the characteristics or performance of a single component of the building (e.g. the thermal resistance of duct insulation) or of a group of components (e.g. the thermal transmittance of a roof assembly).

All buildings regulated by a particular standard must achieve either prescriptive or performance compliance. A proposed building that meets all applicable mandatory and prescriptive requirements will be in prescriptive compliance with the standard. Alternatively, a proposed building can achieve performance compliance with the standard if

- it satisfies all applicable mandatory requirements; and
- its annual energy use does not exceed that of a comparable 'design' (also known as a 'standard' or 'reference') building that achieves prescriptive compliance.

Prescribing the use of cool roofs in building energy-efficiency standards promotes the cost-effective use of cool roofs to save energy, reduce peak-power demand and improve air quality. Another option is to credit, rather than prescribe, the use of cool roofs. This can allow more flexibility in building design, permitting the use of less energy-efficient components (e.g. larger windows) in a building that has energy-saving cool roofs. Such credits are energy neutral, but may still decrease peak-power demand and improve air quality. They may also reduce the initial cost of the building.

This chapter reviews the technical development of cool-roof provisions in the ASHRAE 90.1, ASHRAE 90.2 and California Title 24 building energy-efficiency standards, and discusses the treatment of cool roofs in several other standards and energy efficiency programmes. The techniques used to develop the ASHRAE and Title 24 cool-roof provisions can be used as models to address cool roofs in building energy-efficiency standards worldwide.

DEVELOPMENT OF STANDARDS

In 1999, the American Society of Heating, Refrigerating and Air-Conditioning Engineers (ASHRAE) first credited cool roofs on non-residential and high-rise residential buildings in ASHRAE Standard 90.1-1999: Energy Standards for Buildings Except Low-Rise Residential Buildings (ASHRAE, 1999). In 2001, ASHRAE amended its standards for low-rise residential buildings to credit cool roofs, implementing the revisions three years later in ASHRAE Standard 90.2-2004: Energy-Efficient Design of Low-Rise Residential Buildings (ASHRAE, 2004b).

In January 2001, the state of California followed the ASHRAE approach by crediting in its 'Title 24' Energy Efficiency Standards for Residential and Non-Residential Buildings the use of cool roofing products on non-residential buildings with low-sloped roofs (CEC, 2001). In 2005, California upgraded Title 24 to prescribe minimum values of solar reflectance and thermal emittance for low-sloped roofs (i.e. roofs with a ratio of rise to run not exceeding 2:12) on non-residential buildings (CEC, 2006). As of June 2007, California is evaluating proposals to prescribe in the 2008 Title 24 standards minimum values of solar reflectance and thermal emittance for low-sloped roofs on non-residential buildings, and for both low-sloped and steep-sloped roofs on residential buildings. Other localities, such as the state of Florida and the city of Chicago, have adopted custom cool-roof requirements in their energy codes.

Note that the building envelope requirements of the ASHRAE and California Title 24 standards apply only to envelope components (e.g. roofs) that enclose conditioned spaces.

ASHRAE STANDARD 90.1

Recognizing the potential for solar-reflective roofs to reduce the conditioning energy use of commercial buildings, the ASHRAE Standard 90.1 committee organized a task force in 1997 to analyse the energy-saving benefits of cool roofs in different climates, and to propose modifications to the standard to account for the effect of roof solar reflectance. This section summarizes the cool-roof analysis performed for ASHRAE Standard 90.1 (Akbari et al, 1998).

Cool roofs versus roof insulation

Solar-reflective roofs with high thermal emittance stay cool in the sun, reducing the flow of heat from the roof to the building's conditioned space. This can decrease the need for cooling energy in summer and increase heating energy use in winter. The winter heating energy penalty is usually smaller than the summer cooling energy savings because in winter the sun is low, the days are short, the skies are often cloudy, and heating occurs mainly in early morning and early evening.

Roof insulation impedes the flow of heat between the roof and the conditioned space, slowing both heating of the building when the roof is warmer than the inside air and cooling of the building when the roof is cooler than the inside air. One can develop an energy-neutral trade-off between the solar reflectance of the roof's surface and the thermal transmittance of the roof assembly.

Survey of the radiative properties of roofing products

The task force surveyed the solar reflectance and thermal emittance of various roofing products, including fibreglass asphalt shingles, elastomeric coatings, membranes, metal panels, clay tiles and concrete tiles. The solar reflectance of shingles ranged from 0.03 to 0.26, with most between 0.10 and 0.15. Roofing membranes, such as black single-ply roofing, smooth bitumen, grey single-ply roofing, and nominally white (actually grey) granule-surfaced bitumen exhibited solar reflectances of 0.06, 0.06, 0.23 and 0.26, respectively. Gravel roofs had solar reflectances of about 0.12 to 0.34, depending upon gravel colour. The thermal emittances of these non-metallic surfaces were about 0.8 to 0.9. Bare, shiny metal roofs have higher solar reflectance (about 0.60), but their low thermal emittances (about 0.10) make them as hot as a dark roof when wind speed is low. These data suggest that a conventional dark low-sloped roof could be conservatively assumed to have a solar reflectance of about 0.20.

An asphalt-aluminium coating has a solar reflectance in the range of 0.30 to 0.61. A freshly applied white elastomeric coating typically has a solar reflectance of 0.60 to 0.85, while that of a new white single-ply roofing membrane usually exceeds 0.70. Soiling and weathering typically reduce the solar reflectances of elastomeric and membrane white roofs by about 0.10 to 0.15 within the first year, with little change in solar reflectance thereafter. It was therefore assumed that a 'cool' low-sloped roof should have an initial solar reflectance not less than 0.70, an aged solar reflectance not less than 0.55, and a thermal emittance not less than 0.80.

Building energy simulations

The DOE-2.1E building energy simulation programme (DOE-2, 2007) was used to estimate the influences of the solar reflectance of the roof's surface and the thermal resistance of the roof's insulation on the conditioning energy uses of residential and non-residential buildings with low-sloped roofs. The residential model applies to guest rooms in hotels, patient rooms in hospitals and high-rise residential apartments. The buildings were simulated with electric cooling; gas heating; low, medium and high levels of roof insulation (insulation thermal resistances of R=3, 11 or 38ft^2 h °F BTU-1); a roof thermal emittance of 0.80; and roof solar reflectances of $\rho=0.05$, 0.15, 0.45 and 0.75. The 19 simulation climates ranged from very hot to very cold.

The thermal transmittance, or 'U-factor', of a roof assembly is the reciprocal of the sum of the thermal resistances of the roof assembly (including insulation) and its surrounding air films. In each climate, simulated values of annual cooling energy use (kWh), annual heating energy use (therms) and annual conditioning energy expenditure (US dollars at US\$0.08/kWh and US\$0.66/therm) were each regressed to the solar absorptance, $\alpha=1-\rho$, of the roof's surface, and to the thermal transmittance, U, of the roof assembly.

Each climate-specific energy use or energy expenditure ${\it E}$ was well fit by an expression of the form

$$E = C_0 + C_1 \alpha + C_2 U + C_3 U \alpha .$$
 [1]

This result was used to find combinations of roof solar absorptance α and roof assembly thermal transmittance U that yield equal annual energy expenditure E. It was also used to determine the extent to which increasing the solar reflectance of a roof from 0.20 (conventional roof) to 0.55 (aged cool roof) can decrease the need for roof insulation without increasing annual energy use. Table 1.2 shows for various cities the thermal resistance of insulation required under a cool roof to achieve the same annual energy use as low, medium and high levels of insulation below a conventional roof. The use of a cool roof reduced the need for insulation in all cases, though more so in hot climates than in cold climates.

Cool-roof credits

ASHRAE Standard 90.1 permits both prescriptive and performance ('energy cost budget') compliance. ASHRAE Standard 90.1-1999 includes two forms of credits for a cool roof, defined as one with a minimum initial solar reflectance of 0.70 and a minimum thermal emittance of 0.75. For performance compliance, a cool roof on a proposed building is assigned a solar absorptance of 0.55 (solar reflectance of 0.45), while a non-cool roof on a proposed building and the roof on the design building are each assigned a solar absorptance of 0.70 (solar reflectance of 0.30). We note that the solar reflectance of 0.45 assigned to a cool proposed roof is less than that assumed in the preceding analysis; this

TABLE 1.2 Thermal resistance of insulation below a cool roof (solar reflectance 0.55) that yields the same annual energy expenditure (cost at US\$0.08kWh and US\$0.66/therm) as a low, medium or high level of insulation (3, 11 or 38ft² h °F BTU⁻¹) below a conventional roof (solar reflectance 0.20)

LOCATION	CDD50a	RESIDEN	TIAL BUILDIN	G	NON-RES	IDENTIAL BU	JILDING
		R = 3	R = 11	R = 38	R = 3	R = 11	R = 38
Honolulu, HI	9804	0.0	3.5	19.4	0.0	3.9	16.5
Miami, FL	9261	0.1	4.3	21.0	0.3	4.5	18.2
Tampa, FL	8022	0.4	4.9	21.4	0.5	5.0	19.2
Phoenix, AZ	7858	0.9	6.2	26.2	0.9	5.9	22.0
Lake Charles, LA	6860	0.7	5.6	24.2	0.7	5.5	21.3
San Diego, CA	5170	0.1	4.2	19.6	0.2	4.2	16.5
Fort Worth, TX	6200	1.1	6.7	27.5	1.1	6.4	23.5
San Bernardino, CA	4854	0.9	6.0	23.9	0.9	5.7	21.1
Atlanta, GA	4922	1.0	6.4	25.9	1.0	6.1	22.4
San Francisco, CA	2486	1.7	8.1	31.2	1.3	6.9	24.8
Amarillo, TX	4262	1.4	7.4	29.5	1.4	7.1	26.1
Portland, OR	2320	2.0	8.6	31.4	1.8	8.0	27.4
Seattle, WA	1716	2.2	9.2	33.9	1.9	8.3	28.6
Boise, ID	2748	1.9	8.4	31.7	1.8	7.9	27.7
Vancouver, Canada	1468	2.2	9.1	32.0	1.9	8.3	28.5
Minneapolis, MN	2701	2.4	9.7	34.5	2.1	8.9	31.2
Halifax, Canada	1447	2.4	9.7	35.1	2.2	9.2	32.2
Bismarck, ND	2222	2.3	9.4	33.5	2.2	9.0	31.5
Anchorage, AK	684	3.0	10.9	36.8	2.6	10.0	34.4
Edmonton, Canada	880	2.8	10.4	36.0	2.5	9.7	33.3

Note: a = cooling degree days based on 50°F

Source: Akbari et al (1998)

may be a typographical error. The standard should be corrected to assign a solar reflectance of 0.55 (solar absorptance of 0.45) to a cool proposed roof.

For prescriptive compliance, ASHRAE Standard 90.1-1999 (section 5.3.1.1) approximates the benefits of a cool-roof surface by adjusting the thermal transmittance of the proposed roof assembly. The standard includes the following adjustment to the thermal transmittance of the roof assembly with a cool surface:

$$U_{\text{roof adj}} = U_{\text{roof proposed}} \times F$$
 [2]

where $U_{\mathrm{roof}\,\mathrm{adj}}$ is the adjusted roof thermal transmittance for use in demonstrating compliance; $U_{\text{roof proposed}}$ is the thermal transmittance of the proposed roof, as designed; and F is the roof thermal transmittance multiplier from Table 1.3. Since $F \leq 1$, this has the effect of decreasing the assumed thermal transmittance (increasing the assumed thermal resistance) of a proposed roof assembly with a cool surface.

TABLE 1.3 Roof thermal transmittance (U-factor) multipliers for cool roofs on buildings other than low-rise residential buildings

HDD65 ^a	(HDD18)b	ROOF U-FACTOR MULTIPLIER
0–900	(0–500)	0.77
901-1800	(501-1000)	0.83
1801-2700	(1001-1500)	0.85
2799-3600	(1501-2000)	0.86
> 3600	(> 2000)	1.00

Notes: a = heating degree days based on 65°F

b = heating degree days based on 18°C

Source: ASHRAE 90.1-1999 (ASHRAE, 1999, Table 5.3.3.1B)

TABLE 1.4 Roof thermal transmittance (U-factor) multipliers for cool roofs on buildings other than low-rise residential buildings

CLIMATE ZONE	ROOF U-FACTOR MULTIPLIER
1	0.77
2	0.83
3	0.85
4–8	1

Source: ASHRAE 90.1-2004 (ASHRAE, 2004a, Table 5.5.3.1)

Revisions

ASHRAE Standard 90.1-2001 (ASHRAE, 2001) retains the same provisions for cool-roof credits. The current version of this standard, ASHRAE Standard 90.1-2004 (ASHRAE, 2004a), tabulates thermal transmittance multipliers by US climate zone (see Figure 1.1), rather than by heating degree days (see Table 1.4).

ASHRAE STANDARD 90.2

The procedure for incorporating the effect of roof solar reflectance in the ASHRAE Standard 90.2 residential standards was similar to that followed for ASHRAE Standard 90.1. This section summarizes the cool-roof analysis performed for ASHRAE Standard 90.2 (Akbari et al, 2000).

Building-energy simulations

The Standard 90.2 task group used DOE-2.1E to simulate, in 29 climates, the influence of a solar-reflective roof on the heating and cooling energy uses of a residential building prototype used in previous 90.2 analyses and described by Akbari et al (2000). Parameters varied in the prototype buildings included presence or absence of an attic; duct location (attic or conditioned space);1 thermal resistance of duct insulation (2, 4 or 6ft² h °F BTU-1); roof solar reflectance (0.10, 0.25, 0.50 or 0.75); and thermal resistance of ceiling insulation

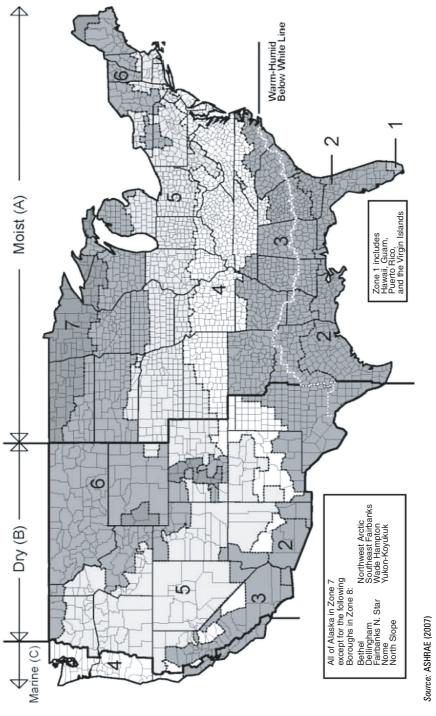


FIGURE 1.1 Locations of the eight ASHRAE-defined climate zones in the US

(1, 11, 19, 30 or 49ft² h °F BTU⁻¹). Buildings were cooled electrically, and heated with an electric heat pump, electric resistance or natural gas. All roofs were assigned a thermal emittance of 0.80.

In each climate, simulated values of annual cooling energy use (kWh), annual heating energy use (therms) and annual conditioning energy expenditure (US dollars at US\$0.08/kWh and US\$0.69/therm) were each regressed to the solar absorptance α of the roof's surface, and to the thermal transmittance *U* of the roof assembly.

Each climate-specific energy use or energy cost E was well fit by an expression of the form

$$E = C_0 + C_1 U + C_2 U^2 + C_3 U \alpha.$$
 [3]

This result was used to find combinations of roof solar absorptance and roof-assembly thermal transmittance that yield equal annual energy cost. It was also used to determine the multiplier by which the thermal transmittance of a roof assembly can be increased without raising annual energy use when the solar reflectance of the roof's surface is increased to 0.55 (cool white steep-sloped roof) from 0.10 (conventional dark steepsloped roof). Table 1.5 shows this multiplier for various prototype configurations in the 29 US cities simulated. Multipliers exceeded unity in all but four cities, and were at least 0.94 in all cities - that is, all but four cities exhibited positive savings, and the penalties in cold climates were small

Cool-roof credits

ASHRAE Standard 90.2-2004 permits both prescriptive and performance ('energy cost budget') compliance. The standard includes two forms of credit for a cool roof, defined as a roof with (a) a minimum initial solar reflectance of 0.65 and a minimum thermal emittance of 0.75; and/or (b) a solar reflectance index (SRI) of at least 75 calculated under the medium wind-speed conditions specified by ASTM Standard E1980: Standard Practice for Calculating Solar Reflectance Index of Horizontal and Low-Sloped Opaque Surfaces (ASTM, 1998), SRI is a relative index of the steady-state temperature of a roof's surface on a typical summer afternoon. SRI is defined to be zero for a clean black roof (solar reflectance 0.05, thermal emittance 0.90) and 100 for a clean white roof (solar reflectance 0.80, thermal emittance 0.90). Thus, warm surfaces have low SRI, and cool surfaces have high SRI.

For performance compliance (section 8.8.3.1), a cool roof on a proposed building is assigned its actual solar absorptance, or possibly a solar absorptance of 0.35; the standard's language is ambiguous. A non-cool roof on a proposed building and the roof on the design building are each assigned a solar absorptance of 0.20 (solar reflectance of 0.80). However, the authors believe the latter to be a typographical error, since the logical value would be a solar absorptance of 0.80 (solar reflectance of 0.20).

For prescriptive compliance (section 5.5), ASHRAE Standard 90.2-2004 approximates the benefits of a cool-roof surface by adjusting the thermal transmittance of the proposed ceiling (the authors believe that ceiling may actually mean roof assembly). The standard

TABLE 1.5 Multiplier by which the thermal transmittance (U-factor) of a residential roof assembly can be increased without raising annual conditioning energy use when the solar reflectance of the roof's surface is increased to 0.55 (cool) from 0.10 (conventional)

LOCATION			MULTIPL	IER	
	CDD65ª	HDD65 ^b	DUCTS	DUCTS IN	ROOFS WITH
			IN ATTICS	CONDITIONED	NO ATTICS
				SPACE	
Honolulu, HI	4329	0	2.62	2.62	1.69
Miami, FL	4127	141	2.19	2.19	1.67
Brownsville, TX	3563	659	1.60	1.60	1.61
Phoenix, AZ	3815	1154	1.53	1.53	2.39
Jacksonville, FL	2657	1437	1.52	1.52	1.59
Tucson, AZ	2763	1554	1.49	1.49	2.76
Lake Charles, LA	2624	1683	1.46	1.46	2.02
El Paso, TX	2046	2597	1.42	1.42	1.68
Los Angeles, CA	943	1309	1.38	1.38	1.64
San Diego, CA	766	1076	1.37	1.37	1.69
Las Vegas, NV	3067	2293	1.37	1.37	1.65
Fresno, CA	1884	2602	1.34	1.34	1.56
Charleston, SC	2010	2209	1.33	1.33	1.58
Fort Worth, TX	2415	2304	1.31	1.31	1.64
Fort Smith, AZ	1895	3351	1.24	1.24	1.63
Sacramento, CA	1144	2794	1.22	1.22	1.61
Albuquerque, NM	1211	4361	1.19	1.19	1.40
Los Angeles, CA	470	1291	1.16	1.16	1.55
St Louis, MO	1437	5021	1.11	1.11	1.50
Washington, DC	1044	5233	1.09	1.09	1.23
Dodge, KS	1371	5353	1.09	1.09	1.34
North Omaha, NE	1051	6047	1.08	1.08	1.27
Denver, CO	623	6007	1.06	1.06	1.33
Winnemucca, NV	604	6444	1.06	1.06	1.28
New York, NY	1002	5090	1.05	1.05	1.28
Bismarck, ND	408	8666	1.02	1.02	1.25
Redmond, OR	194	6732	1.01	1.01	1.26
Madison, WI	521	7495	1.01	1.01	1.18
Seattle, WA	127	4867	0.97	0.97	1.12
Fairbanks, AK	29	14095	0.97	0.97	1.09
San Francisco, CA	69	3239	0.94	0.94	0.98

Notes: Ducts in the attics have R-4 insulation (4 ft² h °F BTU-1); ducts in the conditioned space are uninsulated

Source: Akbari et al (2000)

a = cooling degree days based on $65^{\circ}F$

b = heating degree days based on 65°F

includes the following adjustment to the thermal transmittance of the ceiling under a cool roof:

$$U_{\text{ceiling adj}} = U_{\text{ceiling proposed}} \times \textit{Multiplier}$$
 [4]

where $U_{\text{ceiling adj}}$ is the adjusted ceiling thermal transmittance for use in demonstrating compliance; $U_{\text{ceiling proposed}}$ is the thermal transmittance of the proposed ceiling, as designed; and Multiplier is the ceiling thermal transmittance multiplier from Table 1.6. Since $Multiplier \geq 1$, this has the effect of increasing the assumed thermal transmittance (decreasing the assumed thermal resistance) of a proposed roofing assembly with a cool surface. Hence, we believe the multiplier values to be in error. It is possible that each value in Table 1.6 should be replaced by its reciprocal to yield multipliers that do not exceed unity.

Revisions

The current version of this standard, ASHRAE Standard 90.2-2007 (ASHRAE, 2007), retains the same cool-roof credits for performance compliance. However, the cool-roof credits for prescriptive compliance have been modified. Rather than specify ceiling thermal transmittance multipliers, the new standard prescribes reduced thermal resistances for ceilings under cool roofs in climate zones 1 to 3 (see Table 1.7).

CALIFORNIA TITLE 24 STANDARDS

In 2001, cool-roof credits were added to California's Title 24 Standards. The standards were upgraded in 2005 to prescriptively require cool roofs on non-residential buildings with low-sloped roofs. The California Energy Commission is currently (2007) considering adding prescriptive cool-roof requirements for all other buildings to the 2008 standards.

Cool-roof credits (2001)

A Codes and Standards Enhancement (CASE) study prepared in 2000 by the Pacific Gas & Electric company indicated that cool roofs would cost-effectively save energy and

TABLE 1.6 Ceiling thermal transmittance (U-factor) multipliers for residential cool roofs: It is possible that these multipliers should be replaced by their reciprocal to yield values less than or equal to unity

	- ,	*******
ZONE	CEILINGS WITH ATTICS	CEILINGS WITHOUT ATTICS
1	1.50	1.30
2	1.25	1.30
3	1.20	1.20
4	1.15	1.20
5	1.10	1.10
6,7,8	1.00	1.00

Source: ASHRAE 90.2-2004 (ASHRAE, 2004b, Table 5.5)

90.2-2007.	neuuceu requ	illements i	oi cooi-iooieu	bullulligs	are snaueu			
CLIMATE	(CEILINGS W	ITH ATTICS		CEILINGS WITHOUT ATTICS			
ZONE	W00D F	RAME	STEEL FI	RAME	WOOD F	RAME	STEEL F	RAME
	CONVEN-	COOL	CONVEN-	COOL	CONVEN-	COOL	CONVEN-	COOL
	TIONAL	ROOF	TIONAL	ROOF	TIONAL	ROOF	TIONAL	ROOF
	ROOF		ROOF		ROOF		ROOF	
1	30	20	30	20	13	10	19	10
2	30	24	30	24	22	17	19	17
3	30	27	30	27	22	18	22	18
4	38	38	38	38	22	22	22	22
5	43	43	43	43	26	26	26	26
6	49	49	49	49	38	38	38	38
7	49	49	49	49	38	38	38	38
8	52	52	52	52	38	38	38	38

TABLE 1.7 Ceiling thermal resistances (ft² h °F BTU⁻¹) prescribed by ASHRAE Standard 90.2-2007 for ceilings under conventional (non-cool) and cool residential roofs, derived from ASHRAE Standard 90.2-2007: Reduced requirements for cool-roofed buildings are shaded

Source: ASHRAE Standard 90.2-2007 (ASHRAE, 2007, Tables 5.2 and 5.6.1)

reduce peak-power demand in California (Eilert, 2000). In January 2001, the state of California followed the approach of ASHRAE Standards 90.1 and 90.2 by adding a cool-roof credit to Title 24 (CEC, 2001). Roofs are considered cool if they have an initial solar reflectance not less than 0.70 and a thermal emittance not less than 0.75. An exception lowers this minimum initial solar reflectance requirement to 0.40 for tile roofs.

Cool roofs were not made a prescriptive requirement. For performance compliance, a cool roof on a proposed building was assigned a solar absorptance of 0.45 (solar reflectance of 0.55). The roof of a standard (design) building was assigned a solar absorptance of 0.70 (solar reflectance of 0.30), as was a non-cool roof on a proposed buildina.

Prescriptive requirements for low-sloped roofs on non-residential buildings (2005)

In 2002, the Berkeley Lab Heat Island Group began to investigate the prescriptive requirement in Title 24 of cool roofs for non-residential buildings with low-sloped roofs. The analysis approach was similar to that used to develop ASHRAE Standards 90.1 and 90.2. Steps included reviewing the physics of cool roofs; reviewing measurements of cool-roof energy savings reported in the literature; investigating the market availability of cool roofs; surveying cost premiums (if any) for cool roofs; reviewing roofing material durability; investigating the environmental consequences of cool roofs; and performing hourly simulations of building energy use to estimate the energy and peak-power demand savings potentials of cool roofs (Levinson et al, 2005a).

A review of low-sloped roofing technologies indicated that cool options (solarreflective products or coatings) were available for nearly all types of low-sloped roofs,

including the three dominant products: built-up roofing, modified bitumen and single-ply membrane. A cool roof was defined as a roof with

- an initial thermal emittance not less than 0.75 and an initial solar reflectance not less
- lacksquare an initial thermal emittance ($arepsilon_{ ext{initial}}$) less than 0.75 and an initial solar reflectance not less than $0.70 + 0.34 \times (0.75 - \varepsilon_{\text{initial}})$.

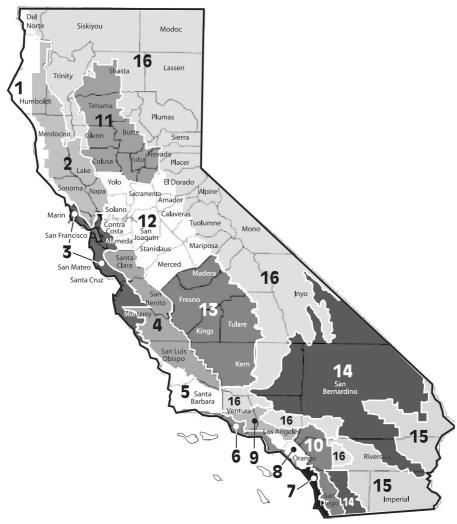
The second term in this expression is the solar-reflectance premium required to ensure that under ASTM E1980 medium wind-speed conditions, the aged (weathered) temperature of a roof with low thermal emittance will not exceed that of an aged (weathered) cool roof with high thermal emittance.

DOE-2.1E building energy simulations performed in California's 16 climate zones (see Figure 1.2) indicate that the use of a cool roof on a prototypical California Title 24 nonresidential building with a low-sloped roof yields average annual cooling energy savings of 3.2kWh/m², average annual natural gas deficits of 5.6MJ/m², average source energy savings of 30MJ/m², and average peak-power demand savings of 2.1W/m². Total savings – that is, initial cost savings from downsizing cooling equipment plus the 15-year net present value (NPV) of energy savings with time-dependent valuation (TDV) - ranged from US\$1.90/m² to US\$8.30/m² (see Figure 1.3).

The typical cost premium for a cool low-sloped roof is US\$0.0/m² to US\$2.2/m². Cool roofs with premiums up to US\$2.2/m2 are expected to be cost-effective in climate zones 2 to 16; those with premiums not exceeding US\$1.9/m² are expected also to be cost-effective in climate zone 1. Therefore, the 2005 California Title 24 Standards adopted a cool-roof prescriptive requirement in all California climate zones for nonresidential buildings with low-sloped roofs. Non-residential buildings with low-sloped roofs that do not meet this new prescriptive requirement may still achieve performance compliance.

Proposed prescriptive requirements for steep-sloped non-residential roofs, steep-sloped residential roofs and low-sloped residential roofs (2008)

In 2005, the Berkeley Lab Heat Island Group began to investigate the merits of adding to the 2008 Title 24 Standards prescriptive requirements for the use of cool roofs on all other types of buildings, including non-residential buildings with steep-sloped roofs, residential buildings with steep-sloped roofs and residential buildings with low-sloped roofs. The methodology was similar to that used to consider the prescriptive requirement in the 2005 Title 24 Standards of cool low-sloped roofs for non-residential buildings. In these 2008 cycle analyses, the MICROPAS building energy simulation tool (MICROPAS, 2007) was used to simulate the hourly energy uses of prototypical residential and small non-residential buildings (Akbari et al, 2006; Wray et al, 2006).

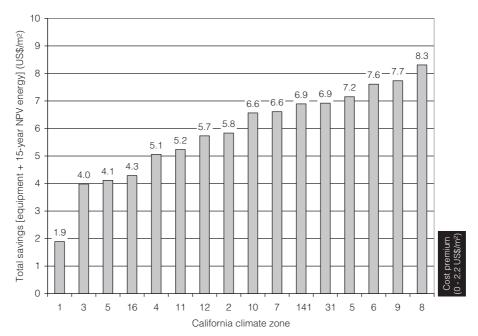


Source: Eley Associates

FIGURE 1.2 Locations of the 16 California climate zones

Steep-sloped roofs on non-residential buildings

Berkeley Lab developed a non-residential prototype building that prescriptively complies with the 2005 Title 24 Standards. The energy use of this building was simulated with conventional and cool versions of three different steep-sloped (5:12) roofing products: fibreglass asphalt shingle, concrete tile and polymer-coated metal. Each conventional product had a solar reflectance of 0.10. The cool shingle had a solar reflectance of 0.25,



Source: Levinson et al (2005a)

FIGURE 1.3 Total savings per unit roof area (cooling equipment savings plus 15-year NPV of energy savings with TDV; US\$/m²) by California climate zone, simulated for a prototypical non-residential Title 24 building with a cool low-sloped roof

while the cool tile and cool metal products each had a solar reflectance of 0.40. All products were assigned a thermal emittance of 0.90.

Total savings per unit roof area - defined as initial cost savings from downsizing cooling equipment, plus the 30-year NPV of TDV energy savings – ranged from US\$2.8/m² to US\$24.4/m² across California's 16 climate zones (see Table 1.8). The typical cost premium for a cool steep-sloped roofing product is US\$0.0/m2 to US\$2.2/m2. Cool roofs with premiums of up to US\$2.2/m2 are expected to be cost-effective in all 16 climate zones. At the time of writing, California is considering including in its 2008 Title 24 Standards a prescriptive cool-roof requirement in all climate zones for non-residential buildings with steep-sloped roofs.

Low-sloped roofs on residential buildings

Berkeley Lab developed a residential prototype building that prescriptively complies with the 2005 Title 24 Standards. The energy use of this building was simulated with conventional $(\rho = 0.20)$ and cool $(\rho = 0.55)$ versions of a low-sloped (horizontal) built-up roof.

While the 2005 Title 24 Standards prescriptively require a sub-roof radiant barrier for residential buildings in some climate zones (2, 4 and 8 to 15), radiant barriers are not

TABLE 1.8 Total savings per unit roof area (cooling equipment savings plus 30-year NPV of energy savings with TDV; US\$/m2) by California climate zone for a non-residential building with a steepsloped roof

CLIMATE ZONE	SHINGLE	TILE	METAL
1	2.8	4.8	5.8
2	5.9	10.4	12.0
3	4.7	8.2	9.6
4	6.3	11.3	12.8
5	5.1	8.9	10.4
6	10.1	17.8	20.7
7	9.1	15.8	18.7
8	11.6	20.4	23.9
9	11.9	20.8	24.4
10	8.6	15.6	17.5
11	7.4	13.5	15.1
12	6.9	12.5	14.0
13	8.3	15.3	17.0
14	9.1	16.6	18.5
15	11.4	21.2	23.3
16	5.2	9.2	10.6

Note: Cool fibreglass asphalt shingles were assigned a solar reflectance of 0.25; cool concrete tiles and metal products, 0.40; and all conventional products, 0.10

Source: original material for this chapter

usually installed in houses with low-sloped roofs (in climates zones where radiant barriers are prescriptively required, a house without a radiant barrier would have to demonstrate performance compliance). Without a radiant barrier (typical of low-sloped roofs, in general, and pre-2000 construction, in particular), total savings per unit roof area - defined as initial cost savings from downsizing cooling equipment, plus the 30-year NPV of TDV energy savings - ranged from -US\$2.4/m² to US\$8.2/m² across California's 16 climate zones (see Table 1.9). With a radiant barrier, the savings ranged from -US\$2.5/m2 to US\$4.7/m2. The negative savings occurred in coastal California climate zones with minimal summertime cooling requirements. The presence of a subroof radiant barrier reduces cool-roof energy savings, just as the presence of a cool roof reduces radiant-barrier energy savings.

The typical cost premium for a cool roof is US\$0.0/m² to US\$2.2/m². Cool roofs with premiums of up to US\$2.2/m² are expected to be cost-effective in some climates zones. At the time of writing, California is considering including in its 2008 Title 24 Standards a prescriptive cool-roof requirement in hot Central Valley climates for residential buildings with low-sloped roofs.

TABLE 1.9 Total savings per unit roof area (cooling equipment savings plus 30-year NPV of energy savings with TDV; US\$/m²) by California climate zone for a residential building with a low-sloped roof

CALIFORNIA CLIMATE ZONE	WITHOUT RADIANT BARRIER	WITH RADIANT BARRIER
1	-2.4	-2.5
2	1.9	-0.1
3	-0.4	-1.1
4	0.9	-0.4
5	-0.6	-1.4
6	0.7	-0.2
7	1.2	-0.1
8	2.9	0.9
9	4.2	1.8
10	5.9	2.5
11	5.3	2.5
12	4.2	1.6
13	5.9	3.0
14	4.9	2.1
15	8.2	4.7
16	2.3	0.1

Note: The cool roof was assigned a solar reflectance of 0.55; the conventional roof, 0.20. We note that while California's Title 24 Standards prescribe the installation of sub-roof radiant barriers for residential buildings in California climate zones 2, 4 and 8 to 15, it is not a common building practice for homes with low-sloped roofs. The shaded values are appropriate to each climate zone's radiant-barrier requirement

Source: original material for this chapter

Steep-sloped roofs on residential buildings

Berkeley Lab developed a residential prototype building that prescriptively complies with the 2005 Title 24 Standards. The energy use of this building was simulated with conventional and cool versions of three different steep-sloped (5:12) roofing products: fibreglass asphalt shingle, lightweight concrete tile and polymer-coated metal. Each conventional product had a solar reflectance of 0.10. The cool shingle had a solar reflectance of 0.25, while the cool tile and cool metal products each had a solar reflectance of 0.40. All products were assigned a thermal emittance of 0.90.

The 2005 Title 24 Standards prescriptively require a sub-roof radiant barrier for residential buildings in some climate zones (2, 4, and 8 to 15), but they are not present on most existing houses. Without a radiant barrier (typical of pre-2000 construction), total savings per unit roof area - that is, initial cost savings from downsizing cooling equipment, plus the 30-year NPV of TDV energy savings per unit roof area – ranged from –US\$1.7/m² to US\$18.6/m² across California's 16 climate zones (see Table 1.10). With a radiant barrier, the savings ranged from -US\$1.3/m² to US\$12.1/m². Cool shingles incurred smaller saving (and penalties) than did cool tiles and cool metal products because the solar reflectance

TABLE 1.10 Total savings per unit roof area (cooling equipment savings plus 30-year NPV of energy savings with TDV; US\$/m²) by California climate zone for a residential building with a steep-sloped roof

CALIFORNIA CLIMATE ZONE	WITHOU	T RADIANT	BARRIER	WITH R	adiant ba	RRIER
	SHINGLE	TILE	METAL	SHINGLE	TILE	METAL
1	-0.9	-1.7	-1.7	-0.6	-1.2	-1.3
2	2.2	3.0	5.0	1.3	2.2	2.9
3	0.2	0.2	0.5	0.1	0.1	0.3
4	0.9	1.1	2.2	0.5	0.9	1.2
5	0.4	0.2	0.9	0.2	0.1	0.4
6	0.7	1.0	1.7	0.5	0.6	1.0
7	1.2	1.7	2.7	0.7	1.0	1.4
8	3.1	4.5	6.8	1.8	2.9	3.9
9	3.5	5.4	7.7	2.2	3.7	4.8
10	5.7	8.9	12.4	3.5	5.9	7.3
11	5.5	8.8	12.2	3.5	6.1	7.6
12	3.7	5.8	8.2	2.4	4.1	5.2
13	6.8	11.1	14.8	4.1	7.4	8.8
14	5.3	8.3	11.5	3.3	5.7	7.0
15	8.5	13.8	18.6	5.6	9.8	12.1
16	2.8	4.5	5.9	1.6	2.6	3.3

Note: Cool fibreglass asphalt shingles were assigned a solar reflectance of 0.25; cool concrete tiles and metal products, 0.40; and all conventional products, 0.10. While California's Title 24 Standards prescribe the installation of sub-roof radiant barriers for residential buildings in climate zones 2, 4 and 8 to 15, it was not common practice in pre-2000 construction. The shaded values are appropriate to each climate zone's radiant-barrier requirement.

Source: original material for this chapter

of the cool shingle exceeded that of the conventional shingle by 0.15, rather than by 0.30. The negative savings occurred in coastal California climate zones with minimal summertime cooling requirements. The presence of a sub-roof radiant barrier reduces cool-roof energy savings, just as the presence of a cool roof reduces radiant-barrier energy savings.

The typical cost premium for a cool roof is US\$0.0/m² to US\$2.2/m². Cool roofs with premiums of up to US\$2.2/m² are expected to be cost-effective in some climates zones. At the time of writing, California is considering including in its 2008 Title 24 Standards a prescriptive cool-roof requirement in hot Central Valley climates for residential buildings with steep-sloped roofs.

COOL-ROOF PROVISIONS IN OTHER STANDARDS AND PROGRAMMES

Many US states have adopted building energy-efficiency codes from ASHRAE Standard 90.1 or the International Energy Conservation Code (IECC). Other US cities, states and territories have developed custom provisions for cool roofs in their energy codes. Aside from California, these include the cities of Atlanta (Georgia) and Chicago (Illinois); the states of Florida, Georgia, and Hawaii; and the territory of Guam. Cool-roof requirements have also been developed by several voluntary energy-efficiency programmes, including the US Environmental Protection Agency (EPA) Energy Star label, the Leadership in Energy and Environmental Design (LEED) Green Building Rating System, and the cool-roof rebate programmes offered by the state of California and its utilities.

An earlier report by Elev Associates (2003a) summarizes the history of cool-roof credits and requirements in these policies through 2003, with particular attention paid to the political process of their development. Here we review the treatment of cool roofs in several of these standards and programmes through 2007, focusing on technical details.

STANDARDS OTHER THAN ASHRAE 90.1, ASHRAE 90.2 AND TITLE 24 International Energy Conservation Code

The 2003 International Energy Conservation Code (IECC) does not explicitly address the use of cool roofs. However, section 801.2 allows commercial buildings to comply with the 2003 IECC by satisfying the requirements of ASHRAE Standard 90.1, which, in turn, offers cool-roof credits. The 2003 IECC provides neither direct nor indirect cool-roof credits for residential buildings (ICC, 2003).

The 2006 IECC retains the link to ASHRAE Standard 90.1 for commercial buildings, and explicitly offers cool-roof credits for residential buildings through performance compliance. Table 404.5.2(1) assigns to the roof on the reference residential building a solar absorptance of 0.75 (solar reflectance of 0.25) and a thermal emittance of 0.90, while the roof on the proposed building is assigned its proposed values of solar absorptance and thermal emittance (ICC, 2006).

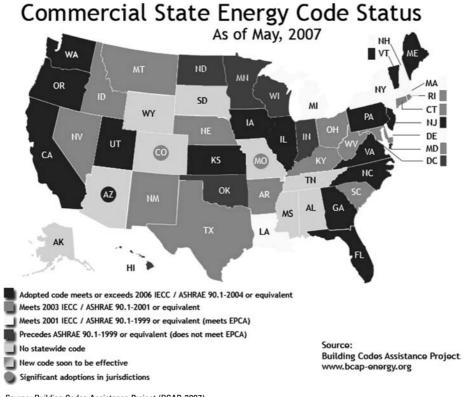
The adoption as of May 2007 of IECC and/or ASHRAE standards by individual US states is detailed in Figures 1.4 (commercial building codes) and 1.5 (residential building codes).

Chicago, Illinois

To mitigate urban heat islands, the city of Chicago (Illinois) added a provision to section 18-13-303 of its 2001 Energy Conservation Code requiring that low-sloped roofs (those with a ratio of rise to run not greater than 2:12) exhibit an initial solar reflectance not less than 0.65, and a solar reflectance of at least 0.50 three years after installation. Mediumsloped roofs (those with a ratio of rise to run greater than 2:12 and less than or equal to 5:12) were required to have initial and three-year solar reflectances of at least 0.15. Both low- and medium-sloped roofs were required to have a minimum thermal emittance of 0.90. Roofs or portions of roofs that use photovoltaic, solar-thermal or roof garden systems were exempt from these requirements (Chicago, 2001).

The cool-roof provisions of this code have been amended several times since 2001. The current (2007) code requires that low-sloped roofs installed by 31 December 2008 have an initial solar reflectance not less 0.25, while those installed after that day must use products that qualify for the US EPA Energy Star label (initial and aged solar reflectances not less than 0.65 and 0.50, respectively). Medium-sloped roofs must have an initial solar reflectance of at least 0.15.

Chicago's cool-roof standard has been weakened by the elimination of its thermal emittance requirement and the establishment of a very low minimum solar reflectance



Source: Building Codes Assistance Project (BCAP, 2007)

FIGURE 1.4 Adoption of commercial building energy codes by US states as of May 2007

requirement for medium-sloped roofs. The effects of weakened standards on roof surface temperature are quantified below in the discussion of the Energy Star programme.

Florida

The state of Florida first offered cool-roof credits for residential buildings in the 2001 edition of the Florida Building Code. The code's whole-building performance method for compliance (Form 600A) multiplies the area of each envelope component by a 'summer point multiplier' and a 'winter point multiplier' to estimate its contributions to the summer cooling load and winter heating load. A cool-roof credit introduced in 2001 allows a proposed home with a white roof (solar reflectance ≥ 0.65, thermal emittance ≥ 0.80) to multiply its summer point multiplier by a credit factor of 0.55 and its ceiling winter point multiplier by a credit factor of 1.044 (FBC, 2001, sections 607.1.A.5 and 607.2.A.3.6). This reduces the estimated summer ceiling heat load of a white-roofed proposed home by 45 per cent and increases its estimated winter ceiling heat load by 4.4 per cent. The current (2004) version of the code retains this 'white roof' credit (FBC, 2004).

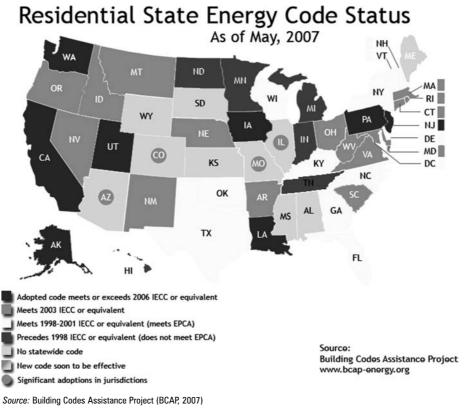


FIGURE 1.5 Adoption of residential building energy codes by US states as of May 2007

The 2007 code will use EnergyGauge USA FlaRes2007 (EnergyGauge, 2007), rather than point multipliers, to estimate the annual energy use of residential buildings (FBC, 2007). EnergyGauge USA FlaRes2007 is a building energy model based on DOE-2.1E that incorporates an improved attic model (Parker, 2005). The 2007 code will require that the annual energy budget of a proposed ('as-built') home not exceed that of a reference ('baseline') home whose roof has a solar reflectance of 0.25 and a thermal emittance of 0.90. Radiative properties that make the proposed roof cooler than the reference roof (e.g. a solar reflectance above 0.25) will permit the consumption of more energy elsewhere in the building. Conversely, radiative properties that make the proposed roof warmer than the reference roof (e.g. a solar reflectance below 0.25, or a thermal emittance less than 0.90) will require increased energy-efficiency in other parts of the home. The solar reflectance of 0.25 to be assigned to the roof of the reference home in the 2007 code is greater than the reference roof solar reflectance of 0.15 used to generate the cool-roof credit factors present in the 2004 code (Parker, 2007).

If the initial solar reflectance of the proposed home's roofing product has not been measured by the manufacturer, it will be set to 0.04. If the initial thermal emittance is

unmeasured, it will be assigned a value of 0.90 (FBC, 2007). We note that the latter provision can significantly overestimate the true thermal emittance of a bare-metal roofing product, which is typically less than 0.20. We address the influence of low thermal emittance on roof surface temperature in our discussion of the Energy Star programme.

In 2004, the Florida Building Code adopted prescriptive and performance cool-roof credits for commercial buildings that are essentially the same as those in ASHRAE Standard 90.1-2004. The only difference is that the thermal transmittance multipliers used for prescriptive compliance in section 13.404.1.C.1 are mapped to Florida climate zones, rather than to US climate zones (FBC, 2004; Swami, 2007). The proposed 2007 Florida Building Code retains the same cool-roof provisions.

Hawaii

Building energy codes in Hawaii are set by county ordinance, rather than by state law. Over 80 per cent of the state's population live in the counties of Honolulu and Maui (Census, 2007). In 2001, the county of Honolulu amended its ordinances to prescriptively require that roof assemblies on low-rise residential buildings include at least one of the following:

- insulation with a thermal resistance of 19ft² h °F BTU⁻¹;
- 2 inches of continuous foam-board insulation:
- a radiant barrier and attic ventilation; or
- a cool roof with a solar reflectance not less than 0.70 and a thermal emittance not less than 0.75 (ROH, 2001, section 32-14.2).

The county of Maui followed suit in 2005 (MCC, 2004). The current (2007) ordinances of Honolulu and Maui retain this cool-roof requirement. The counties of Kauai and Hawaii neither credit nor prescribe the use of cool roofs on residential buildings.

In 2001, 2002 and 2005, respectively, the counties of Honolulu, Kauai and Maui adopted cool-roof credits for commercial and high-rise residential buildings based on ASHRAE Standard 90.1-1999 (Wiig, 2007). The building envelope prescriptions for these buildings (e.g. section 32-8 of ROH, 2004) use a modified cool-roof credit adopted from the Hawaii Model Energy Code (Eley Associates, 2003b). By requiring that the product of the roof thermal transmittance (BTU ft-2 h-1 oF-1), roof solar absorptance and a radiant barrier credit (0.33 if present, 1 if absent) be less than 0.05BTU ft⁻² h⁻¹ °F⁻¹, this provision allows for the use of reduced insulation under a roof with high solar reflectance. The envelope prescription does not set a minimum requirement for the thermal emittance of the roof. Hence, it may credit the use of a solar-reflective but hot bare-metal roof, as addressed in the discussion of the Energy Star programme.

The county of Hawaii follows ASHRAE Standard 90.1-1989 for commercial buildings, which neither prescribes nor credits cool roofs.

Guam

Guam's code for non-residential and high-rise residential buildings (adopted in 1995) and its code for low-rise residential buildings (adopted in 2000) establish identical prescriptive

requirements for roofs on air-conditioned buildings (Eley Associates, 2007). For these buildings, 'mass' roof assemblies - that is, roofs (a) made of concrete 4 inches or greater in thickness; (b) having heat capacity per unit area greater than 7.0BTU ft⁻² °F⁻¹; and/or (c) weighing more than 35lb ft⁻² - must have

- a cool ('high albedo') surface of solar reflectance not less than 0.70 and thermal emittance not less than 0.75° or
- R-11 insulation (11ft² h °F BTU⁻¹) in the interior furring space; or
- 2 inches of continuous insulation; or
- thermal transmittance not exceeding 0.12BTU h⁻¹ ft⁻² °F⁻¹.

Air-conditioned buildings with other types of roofs are required to have more insulation and/or a lower thermal transmittance than mass roofs, but cannot apply a cool-roof surface towards prescriptive compliance.

Air-conditioned buildings that meet the code's mandatory requirements but not its prescriptive requirements can achieve performance compliance via either ASHRAE Standard 90.1-1989 or via a building envelope trade-off option. The latter requires that the energy performance factor (EPF) of a proposed building not exceed that of a reference ('budget') building. The EPF of a building includes the EPF of its roof, which for mass roofs and roofs on metal buildings (buildings with metal sheathing and metal framing) is defined as the product of the roof's area, thermal transmittance and solar absorptance. In EPF calculations, the solar absorptance of a proposed or reference roof is set to 0.30 if the roof is cool (solar reflectance ≥ 0.70, thermal emittance ≥ 0.75), or 0.70 otherwise. The roof of the reference building may or may not be cool, depending upon whether the roof assembly chosen for the reference building uses a cool surface to comply with the code (Eley, 2007).

VOLUNTARY ENERGY-EFFICIENCY PROGRAMMES US EPA Energy Star label

To qualify for its Energy Star label, the US EPA currently requires that low-sloped roofing products (those installed on roofs with a ratio of rise to run not exceeding 2:12) have initial and three-year aged solar reflectances not less than 0.65 and 0.50, respectively. Steepsloped roofing products (those installed on roofs with a ratio of rise to run greater than 2:12) must have initial and three-year aged solar reflectances not less than 0.25 and 0.15, respectively (EPA, 2007).

We note that the Energy Star cool-roof requirements have two weaknesses. First, by specifying neither a minimum thermal emittance nor a minimum solar reflectance index. they permit the use of bare-metal roofs with high solar reflectance but low thermal emittance. Under ASTM E1980 medium wind-speed conditions, the surface of an aged bare-metal roof with a solar reflectance of 0.50 and a thermal emittance of 0.15 would be about 12K (22°F) hotter than that of an aged white roof with a solar reflectance of 0.50 and thermal emittance of 0.80. Second, the minimum three-year aged solar reflectance required for a steep-sloped roof (0.15) excludes only the hottest of roofing materials, such as granule-surfaced fibreglass asphalt shingles coloured with conventional dark pigments. Many cool roofing products for steep-sloped roofs attain an aged solar reflectance of

at least 0.30. Under these conditions, the surface of a roof with a solar reflectance of 0.15 and a thermal emittance of 0.80 will be 10K (18°F) hotter than that of a roof with a solar reflectance of 0.30 and a thermal emittance of 0.80.

LEED Green Building Rating System

The Leadership in Energy and Environmental Design (LEED) Green Building Rating System of the US Green Building Council assigns one rating point for the use of a cool roof in its Sustainable Sites Credit 7.2 (Heat Island Effect, Roof). LEED Version 2.0 (2001) requires a cool roof to either (a) cover at least 75 per cent of its surface with materials that have initial and three-year aged solar reflectances of at least 0.65 and 0.50, respectively, and a thermal emittance of at least 0.90; or (b) cover no less than 50 per cent of its surface with vegetation (GBC, 2001).

LEED Version 2.1 (2002) requires a cool roof to

- cover at least 75 per cent of its surface with Energy-Star compliant products that also have a thermal emittance of at least 0.90; or
- cover no less than 50 per cent of its surface with vegetation; or
- cover at least 75 per cent of its surface with a combination of these two materials (GBC, 2002).

Compared to version 2.0, version 2.1 reduces the minimum initial solar reflectance required for steep-sloped roofs (ratio of rise to run greater than 2:12) to 0.25 from 0.65, and the minimum aged solar reflectance to 0.15 from 0.50.

We note that the minimum thermal emittance requirement of 0.90 in versions 2.0 and 2.1 is unnecessarily high, as most high-emittance materials have thermal emittances in the range of 0.80 to 0.95. The LEED requirement of 0.90 tends to exclude many cool materials, such as white roofs, whose thermal emittances may lie slightly below 0.90. This issue is compounded by the high uncertainty (up to ± 0.05) in measuring the thermal emittance of thermally massive materials. The less stringent minimum thermal-emittance requirement of 0.75 used in the ASHRAE and Title 24 definitions of a cool roof is designed to include all high-emittance materials, most of which are expected (though not required) to exhibit thermal emittances of at least 0.80.

LEED Version 2.2 (2005) uses SRI, rather than solar reflectance, thermal emittance or Energy-Star compliance, to qualify a non-vegetated cool roof (GBC, 2005). LEED Version 2.2 requires a cool roof to

- cover at least 75 per cent of its surface with products that have a minimum SRI of 78 (low-sloped roofs) or 29 (steep-sloped roofs); or
- have at least 50 per cent of its surface covered by vegetation; or
- use a combination of vegetation and high-SRI materials that satisfy a particular formula (GBC, 2005).

The SRI requirements in the current version of LEED (version 2.2) are about those achieved by a low-sloped roof with a solar reflectance of 0.65 and a thermal emittance of 0.90, and by a steep-sloped roof with a solar reflectance of 0.28 and a thermal emittance of 0.90 (since the SRI of this cool low-sloped surface is actually 78.9, we recommend that its required SRI be increased to 79 from 78). We welcome both the simplicity of the SRI requirement and the ability to use truly cool materials whose thermal emittances are less than 0.90.

California cool-roof rebate programmes

From 2001 to 2005, the state of California and several of its utilities offered rebates of US\$0.10/ft2 to US\$0.20/ft2 for the installation of cool roofs with initial solar reflectance not less than 0.70 and initial thermal emittance not less than 0.75. Since the current (2005) Title 24 Standards now prescriptively require cool roofs on non-residential buildings with low-sloped roofs, recent rebate programmes have focused on residential buildings.

In January 2006, the Sacramento Municipal Utility District (SMUD) began offering a rebate of US\$0.20/ft2 for the installation of a residential flat roof with a solar reflectance greater than 0.75 and a thermal emittance greater than 0.75. In May 2007, the SMUD programme was expanded to offer a rebate of US\$0.10/ft2 for the installation of a steepsloped residential roof with a solar reflectance greater than 0.40 and a thermal emittance greater than 0.75 (SMUD, 2007).

In January 2007, two California utilities - Pacific Gas & Electric (PG&E) and Southern California Edison (SCE) - began a new programme offering rebates of US\$0.10/ft² to US\$0.20/ft² for retrofitting existing homes in certain California climates with cool roofs (PG&E, 2007; SCE, 2007). The solar reflectance and thermal emittance requirements of this programme are detailed in Table 1.11. Note that all qualifying products must have a thermal emittance of at least 0.75.

The low-sloped roof requirements of the PG&E/SCE programme are designed to promote the use of white roofs. The two levels of rebates for steep-sloped roofs (Tier 1: US\$0.10/ft2 for solar reflectance between 0.25 and 0.39; Tier 2: US\$0.20/ft2 for solar reflectance not less than 0.40) are designed to encourage the use of existing coolcoloured products (most of which lie in Tier 1) and to spur the development and sale of improved cool-coloured products (Tier 2).

TABLE 1.11 Solar reflectance and thermal emittance requirements of a 2007 residential cool-roof rebate programme administered by two California utilities (Pacific Gas & Flectric and Southern California Edison)

programme a	diffillistered by two out	norma atmitica (i acinic das t	Licetife and boutifern ou	mornia Laison,
ROOF	REBATE	INITIAL	INITIAL	REBATE
SLOPE	TIER	SOLAR	THERMAL	(US\$/ft2)
		REFLECTANCE	EMITTANCE	
Low ^a	n/a	≥ 0.70	≥ 0.75	0.20
Steep ^b	Tier 1	0.25-0.39	≥ 0.75	0.10
Steep ^b	Tier 2	≥ 0.40	≥ 0.75	0.20

Notes: n/a = not applicable

a = ratio of rise to run less than or equal to 2:12

b = ratio of rise to run greater than 2:12

Source: Pacific Gas & Electric (PG&E, 2007); Southern California Edison (SCE, 2007)

CONCLUSIONS

Since the late 1990s, the quantification of energy savings offered by the use of cool roofs has led both ASHRAE and the state of California to add cool-roof credits and/or requirements to their energy-efficiency standards for both residential and non-residential buildings. Many US states have adopted cool-roof credits from ASHRAE Standard 90.1 (1999 or later), IECC 2003 or IECC 2006. Several US cities and states other than California have added custom cool-roof provisions to their energy standards. Voluntary energyefficiency programmes, such as the US EPA Energy Star label, the LEED Green Building Rating System of the US Green Building Council and rebate programmes offered by California and its utilities, have established qualifications for cool roofs.

While cool-roof requirements have occasionally been too strict - for example, excluding many cool materials by setting a minimum thermal emittance of 0.90, rather than one of 0.75 - they are more often too lax. Particularly problematic are those definitions that (a) allow the use of hot bare-metal products on low-sloped roofs by specifying neither a minimum thermal emittance nor a minimum SRI; and/or (b) allow the use of all but the hottest materials on steep-sloped roofs by qualifying products with an aged solar reflectance as low as 0.15. We have also found ambiguities and outright errors in several cool-roof standards. These issues suggest that more care needs to be taken to ensure that cool-roof standards are both accurate and effective.

The standards described in this chapter were developed primarily by workers at several US research laboratories. We expect that cool-roof standards will be further refined to incorporate improvements in building energy analysis and cool-roof technology. However, the methods used to develop the cool-roof provisions in the ASHRAE and California Title 24 standards can be used as models to address cool roofs in building energy-efficiency standards worldwide.

AUTHOR CONTACT DETAILS

Hashem Akbari: (corresponding author) Heat Island Group, Lawrence Berkeley National Laboratory, Berkeley, CA, 94720 US; H Akbari@LBL.gov

Ronnen Levinson: Heat Island Group, Lawrence Berkeley National Laboratory, Berkeley, CA, 94720 US

ACKNOWLEDGMENTS

This chapter was supported by the California Energy Commission (CEC) through its Public Interest Energy Research Program (PIER) and by the Assistant Secretary for Renewable Energy under Contract No DE-AC02-05CH11231.

We wish to thank Javier Ceballos, City of Chicago; Danny Parker, Jeff Sonne and Muthusasmy Swami, Florida Solar Energy Center; Howard Wiig, State of Hawaii; and Charles Eley, Architectural Energy Corporation for clarifying building codes.

NOTE

1 The location of distribution ducts can strongly influence the energy performance of cooling systems. Leaky and/or poorly insulated ducts in attics have exhibited delivery efficacies as low as 50 per cent (Jump and Modera, 1994). Delivery efficacy falls as the attic temperature rises. Parker et al (1998a) have developed a model to account for the influence of attic temperature upon the delivery efficacy of the distribution system.

REFERENCES

- Akbari, H. (1998) 'Cool roofs save energy', ASHRAE Transactions, vol 104, no 1B, pp783-788
- Akbari, H. and A. Desjarlais (2005) 'Cooling down the house', Professional Roofing, March, www.professionalroofing.net/article.aspx?A ID=609
- Akbari, H., S. Bretz, H. Taha, D. Kurn and J. Hanford (1997) 'Peak power and cooling energy savings of high-albedo roofs', Energy and Buildings, vol 25, no 2, pp117-126
- Akbari, H., S. Konopacki, D. Parker, B. Wilcox, C. Eley and M. Van Geem (1998) 'Calculations in support of SSP90.1 for reflective roofs', ASHRAE Transactions, vol 104, no 1B, pp984-995
- Akbari, H., S. Konopacki and M. Pomerantz (1999) 'Cooling energy savings potential of reflective roofs for residential and commercial buildings in the United States', Energy, vol 24, pp391-407
- Akbari, H., S. Konopacki and D. Parker (2000) 'Updates on revision to ASHRAE Standard 90.2: Including roof reflectivity for residential buildings', in ACEEE 2000 Summer Study on Energy Efficiency in Buildings, vol 1, Pacific Grove, CA, August, American Council for an Energy Efficient Economy, Washington, DC, pp1-11
- Akbari, H., M. Pomerantz and H. Taha (2001) 'Cool surfaces and shade trees to reduce energy use and improve air quality in urban areas', Solar Energy, vol 70, no 3, pp295-310
- Akbari, H., R. Levinson and P. Berdahl (2005a) 'Review of residential roofing materials, Part I: A review of methods for the manufacture of residential roofing materials', Western Roofing Insulation and Siding, January/February, pp54-57
- Akbari, H., R. Levinson and P. Berdahl (2005b) 'Review of residential roofing materials, Part II: A review of methods for the manufacture of residential roofing materials', Western Roofing Insulation and Siding, March/April, pp52-58
- Akbari, H., C. Wray, T. T. Xu and R. Levinson (2006) 'Inclusion of solar reflectance and thermal emittance prescriptive requirements for steep-sloped nonresidential roofs in Title 24', http://energy.ca.gov/title24/2008standards/prerulemaking documents/2006-05-18 workshop/2006-05-19 NONRESDNTL STEEP-SLOPED COOL ROOFS.PDF
- ASHRAE (American Society of Heating, Refrigerating and Air-Conditioning Engineers) (1999) ASHRAE Standard 90.1-1999: Energy Standard for Buildings Except Low-Rise Residential Buildings, SI Edition, American Society of Heating, Refrigerating and Air-Conditioning Engineers, Atlanta, GA
- ASHRAE (2001) ASHRAE Standard 90.1-2001: Energy Standard for Buildings Except Low-Rise Residential Buildings, SI Edition, American Society of Heating, Refrigerating and Air-Conditioning Engineers, Atlanta, GA
- ASHRAE (2004a) ASHRAE Standard 90.1-2004: Energy Standard for Buildings Except Low-Rise Residential Buildings, SI Edition, American Society of Heating, Refrigerating and Air-Conditioning Engineers, Atlanta, GA
- ASHRAE (2004b) ASHRAE Standard 90.2-2004: Energy-Efficient Design of Low-Rise Residential Buildings, American Society of Heating, Refrigerating and Air-Conditioning Engineers, Atlanta, GA
- ASHRAE (2007) ASHRAE Standard 90.2-2007: Energy-Efficient Design of Low-Rise Residential Buildings, American Society of Heating, Refrigerating and Air-Conditioning Engineers, Atlanta, GA
- ASTM (American Society for Testing and Materials) (1998) 'ASTM E 1980-98: Standard Practice for Calculating Solar Reflectance Index of Horizontal and Low-Sloped Opaque Surfaces', in Annual Book of ASTM Standards, vol 04.12, American Society for Testing and Materials, Philadelphia, PA
- BCAP (Building Codes Assistance Project) (2007) 'Status of residential and commercial building state energy codes', www.bcap-energy.org
- Berdahl, P., H. Akbari, R. Levinson and W. A. Miller (2008) 'Weathering of roofing materials an overview', Construction and Building Materials, vol 22, no 4, April, pp423-433

- CEC (California Energy Commission) (2001) 2001 Energy Efficiency Standards for Residential and Nonresidential Buildings, P400-01-024, California Energy Commission, Sacramento, CA
- CEC (2006) 2005 Building Energy Efficiency Standards for Residential and Nonresidential Buildings, CEC-400-2006-015, California Energy Commission, Sacramento, CA
- Census (2007) US Census Bureau State and County Quickfacts, http://quickfacts.census.gov
- Chicago (2001) 'Amendment of Title 18 of Municipal Code of Chicago Concerning Energy Efficiency Requirements', Journal of the City Council of Chicago, 6 June, p60939
- Chicago (2007) City of Chicago Energy Conservation Code, Index Publishing Corporation, Chicago, IL
- DOE-2 (2007) Lawrence Berkeley National Lab DOE-2 website, http://simulationresearch.lbl.gov/dirsoft/d2whatis.html
- Eley (2007) Pers comm with Charles Eley, Architectural Energy Corporation, 17 August
- Eley Associates (2003a) Assessment of Public Policies Affecting Cool Metal Roofs, Final report prepared for the Cool Metal Roofing Coalition, www.coolmetalroofing.org/elements/uploads/casestudies/TMI CaseStudy 28.pdf
- Eley Associates (2003b) Hawaii Commercial Building Guidelines for Energy Efficiency, www.archenergy.com/library/general/hawaiigl
- Eley Associates (2007) Guam Building Energy Code, http://eley.com/guam
- Eilert, P. (2000) High Albedo (Cool) Roofs: Codes and Standards Enhancement (CASE) Study, Pacific Gas & Electric report, www.energy.ca.gov/title24/2001standards/associated documents/2000-11-17 PGE CASE.PDF
- EnergyGauge (2007) EnergyGauge USA FlaRes2007 Energy and Economic Analysis Software, www.energygauge.com
- EPA (US Environmental Protection Agency) (2007) Roof Products Criteria for US EPA Energy Star Program, www.energystar.gov/index.cfm?c=roof prods.pr crit roof products
- FBC (Florida Building Commission) (2001) 2001 Florida Building Code, Florida Building Commission, Tallahassee, FL, www.floridabuilding.org
- FBC (2004) 2004 Florida Building Code, Florida Building Commission, Tallahassee, FL, www.floridabuilding.org
- FBC (2007) Proposed Modification to the Florida Building Code: Chapter 11, Energy Efficiency, www.dca.state.fl.us/FBC/thecode/Res Chapter 11.rtf
- GBC (US Green Building Council) (2001) Leadership in Energy and Environmental Design Green Building Rating System for New Construction and Major Renovations (LEED-NC), Version 2.0, US Green Building Council,
- GBC (2002) Leadership in Energy and Environmental Design Green Building Rating System for New Construction and Major Renovations (LEED-NC). Version 2.1, US Green Building Council, www.usabc.org
- GBC (2005) Leadership in Energy and Environmental Design Green Building Rating System for New Construction and Major Renovations (LEED-NC), Version 2.2, US Green Building Council, www.usgbc.org
- Hildebrandt, E., W. Bos and R. Moore (1998) 'Assessing the impacts of white roofs on building energy loads', ASHRAE Technical Data Bulletin, American Society of Heating, Refrigerating and Air-Conditioning Engineers, Atlanta, GA, vol 14, no 2, pp28-36
- ICC (International Code Council) (2003) 2003 International Energy Conservation Code, www.iccsafe.org
- ICC (2006) 2006 International Energy Conservation Code, www.iccsafe.org
- Jump, D. and M. Modera (1994) Energy Impacts of Attic Duct Retrofits in Sacramento Houses, LBL-35375, Lawrence Berkeley National Laboratory, Berkeley, CA
- Konopacki, S. and H. Akbari (1998) Simulated Impact of Roof Surface Solar Absorptance, Attic, and Duct Insulation on Cooling and Heating Energy Use in Single-Family New Residential Buildings, LBNL-41834, Lawrence Berkeley National Laboratory, Berkeley, CA
- Konopacki, S. and H. Akbari (2001) Measured Energy Savings and Demand Reduction from a Reflective Roof Membrane on a Large Retail Store in Austin, LBNL-47149, Lawrence Berkeley National Laboratory, Berkeley, CA

- Konopacki, S., L. Gartland, H. Akbari and L. Rainer (1998) Demonstration of Energy Savings of Cool Roofs, LBNL-40673, Lawrence Berkeley National Laboratory, Berkeley, CA
- Levinson, R., H. Akbari, S. Konopacki and S. Bretz (2005a) 'Inclusion of cool roofs in nonresidential Title 24 prescriptive requirements', Energy Policy, vol 33, no 2, pp151-170
- Levinson, R., P. Berdahl and H. Akbari (2005b) 'Solar spectral optical properties of pigments, part I: Model for deriving scattering and absorption coefficients from transmittance and reflectance measurements', Solar Energy Materials & Solar Cells, vol 89, pp319-349
- Levinson, R., P. Berdahl and H. Akbari (2005c) 'Solar spectral optical properties of pigments, part II: Survey of common colorants', Solar Energy Materials & Solar Cells, vol 89, pp351-389
- Levinson, R., P. Berdahl, A. A. Berhe and H. Akbari (2005d) 'Effects of soiling and cleaning on the reflectance and solar heat gain of a light-colored roofing membrane', Atmospheric Environment, vol 39, pp7807-7824
- Levinson, R., P. Berdahl, H. Abkari, W. Miller, I. Joedicke, J. Reilly, Y. Suzuki and M. Vondran (2007) 'Methods of creating solarreflective nonwhite surfaces and their application to residential roofing materials', Solar Energy Materials & Solar Cells, vol 91, pp304-314
- MCC (Maui County Code) (2004) A Bill for an Ordinance Amending Title 16, Maui County Code, Pertaining to Energy Efficiency Standards for Buildings, www.co.maui.hi.us/files/ordinance/LF-Ord3240 etkoujogl.pdf
- MICROPAS (2007) MICROPAS product website, http://micropas.com
- Parker, D. (2005) Technical Support for Development of an Attic Simulation Model for the California Energy Commission, Florida Solar Energy Center report FSEC-CR-1526-05, www.fsec.ucf.edu/en/publications/pdf/FSEC-CR-1526-05.pdf
- Parker, D. (2007) Pers comm from Danny Parker, Florida Solar Energy Center, 13 August
- Parker, D., J. Huang, S. Konopacki, L. Gartland, J. Sherwin, and L. Gu (1998a) 'Measured and simulated performance of reflective roofing systems in residential buildings', ASHRAE Transactions, vol 104, no 1, Atlanta, GA
- Parker, D., J. Sherwin and J. Sonne (1998b) 'Measured performance of a reflective roofing system in a Florida commercial building', ASHRAE Technical Data Bulletin, American Society of Heating, Refrigerating and Air-Conditioning Engineers, Atlanta, GA, vol 14, no 2, pp7-12
- PG&E (Pacific Gas & Electric) (2007) Pacific Gas & Electric Cool-Roof Rebate Program, www.pge.com/myhome/saveenergymoney/ rebates/remodeling/coolroof
- ROH (Revised Ordinances of Honolulu) (2001) Revised Ordinances of Honolulu, City and County of Honolulu
- ROH (2004) Revised Ordinances of Honolulu, City and County of Honolulu
- ROH (2007) Revised Ordinances of Honolulu, www.honolulu.gov/refs/roh
- SCE (Southern California Edison) (2007) Southern California Edison Cool-Roof Rebate Program, www.sce.com/Rebatesand Savings/Residential/ Heating + and + Cooling/CoolRoof
- SMUD (Sacramento Municipal Utility District) (2007) Sacramento Municipal Utility District Residential Cool-Roof Program, www.smud.org/rebates/cool%20roofs
- Swami, M. (2007) Pers comm from Muthusamy Swami, Florida Solar Energy Commission, Developer of FLA/COM performance compliance software, 14 June
- Taha, H. (2001) Potential Impacts of Climate Change on Tropospheric Ozone in California: A Preliminary Episodic Modeling Assessment of the Los Angeles Basin and the Sacramento Valley, LBNL-46695, Lawrence Berkeley National Laboratory, Berkeley, CA
- Wiig, H. (2007) Pers comm from Howard Wiig, Institutional Energy Analyst, Department of Business, Economic Development and Tourism, Hawaii, 14 June
- Wray, C., H. Akbari, T. T. Xu and R. Levinson (2006) Inclusion of Solar Reflectance and Thermal Emittance Prescriptive Requirements for Residential Roofs in Title 24, www.energy.ca.gov/title24/2008standards/prerulemaking/ documents/2006-05-18 workshop/2006-05-17 RESIDENTIAL ROOFS.PDF